Forestry Presentation

Wednesday 28 July 2021







Glossary of Forestry Terms

<u>Clearwood</u> – Sawn lumber with no defects recovered mainly from pruned logs

<u>Clearfell</u> – Harvesting all trees in a forest

Continuous Cover – Continuous canopy cover in a forest

<u>Carbon Forest</u> – Forest registered in the Emissions Trading Scheme that may or may not be harvested

<u>Production Plantation Forest</u> – Forest grown and managed to be Clearfelled

Exotic Forest – species not native to New Zealand (eg Radiata pine)



NZ Exotic Forest Summary

Area and standing volume statistics	As at 1 April 2017	As at 1 April 2018	As at 1 April 2019
Forest area			
Net stocked area (ha)	1,706,429	1,704,494 ¹	1,696,584
Growth characteristics			
Standing volume (000 m³)	472,715	482,511	494,618
Average standing volume (m³/ha)	277	283	292
Area-weighted average age (years)	17.39	17.63	17.91
Area by species ³			
Radiata pine (ha)	1,535,510	1,532,444	1,525,711
Douglas-fir (ha)	103,726	104,258	103,410
Cypress species (ha)	9,855	9,928	9,825
Other softwoods (ha)	22,539	23,378	23,381
Eucalypts (ha)	22,307	22,148	21,777
Other hardwoods (ha)	12,492	12,339	12,481



Source: www.nzfoa.org.nz

Radiata Pine

- Most common NZ exotic plantation species (1.7 million ha)
- Significant R&D on tree stock, management, harvesting & processing
- Relatively short rotation (23-28 years)
- Full log use Sawlog, treatment, pulp
- Excellent machining cutting, drying, planning, gluing
- High acceptance in overseas markets plantation forest, pine, clearwood
- Established infrastructure harvesting, transport, mills, export
- High carbon sequestration
- Mono-species exposure to pests & disease



Alternative Forest Options

Redwoods

- Approx 4000ha stocked plantation areas
- Plantations established by US companies with existing end market
- Proven growth and performance 35-45 year rotation
- Carbon sequestration similar to Radiata
- Log price est +\$20/tonne vs Radiata

Eucalyptus

- Common hardwood species in NZ (22,000ha), mainly for chip
- Hardy, high growth rates
- Some species have good timber characteristics, some terrible
- Higher carbon sequestration
- Log price est -\$15/tonne vs Radiata



Minor Plantation Species

Other pines; P. nigra, P. muricata, P. ponderosa

Other softwoods; Redwoods, Larch, Cryptomeria, Cypress

Indigenous species¹; Kauri, Tōtara, Beech

Other hardwoods; Poplars, Acacia, Willows, Black Walnut, Paulownia, Oaks

Non-durable eucalypts; E. obliqua, E. fastigata, E. regnans, E. nitens, E. saligna, E. botryoides, E. pilularis, E. muelleriana

Durable eucalypts; E. globoidea, E.bosistoana, E.quadrangulata.



Source: NZ Forest Owners Association Facts & Figures 2019/20

Alternative Forest Options

Native (Indigenous) Species – mainly Totara, Kauri & Beech

Pros

- Funding becoming available for planting(?)
- High end established market
- Must register with MPI if planted as a production forest

Cons

- Slow growth rates (40-80 years)
- Expensive to plant and manage
- Low Carbon sequestration
- Risk of law change on plantation registration



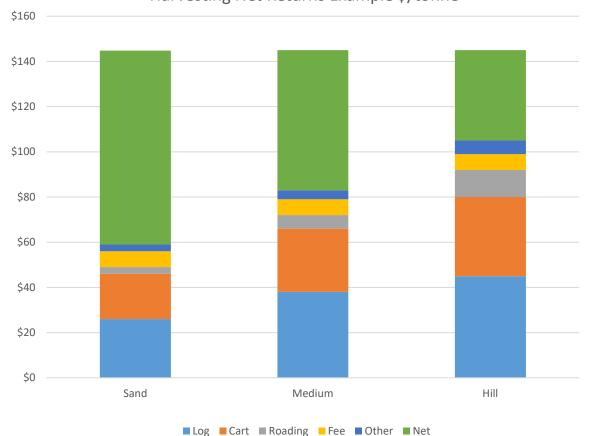
Exotic Forest Returns - Radiata

- Outputs are dependent on inputs
- Get advice!
- Net returns heavily dependant on costs of extraction and transport costs
- Focussed forest management will yield higher grade recovery
- Thinning is ESSENTIAL, Pruning recommended but optional
- Have management plan when you plant manage to identified markets
- Health & Safety and Environmental compliance MUST be considered when making establishment & management decisions



Example Logging Returns – Radiata \$/tonne



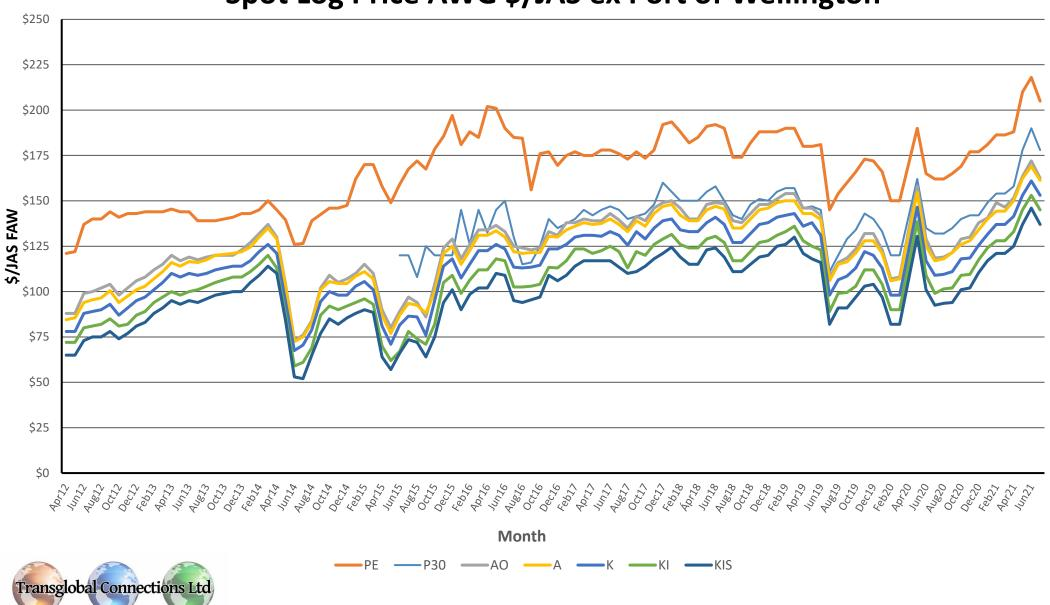


	Sand	Medium	Hill
Ave Log Price	142	142	142
Log	\$26	\$38	\$45
Cart	\$20	\$28	\$35
Roading	\$3	\$6	\$12
Fee	\$7	\$7	\$7
Other	\$3	\$4	\$6
Net	\$86	\$62	\$40

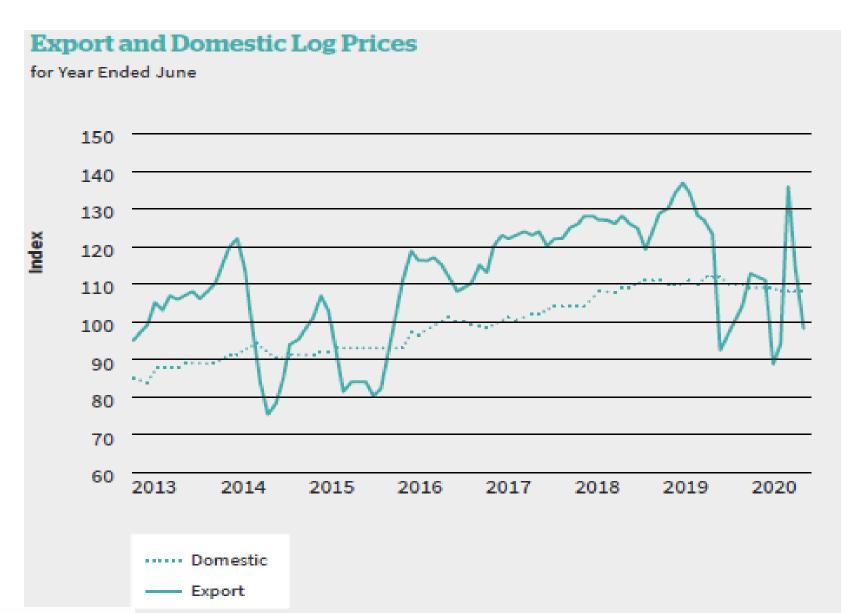


Source: Transglobal Connections Ltd

Spot Log Price AWG \$/JAS ex Port of Wellington

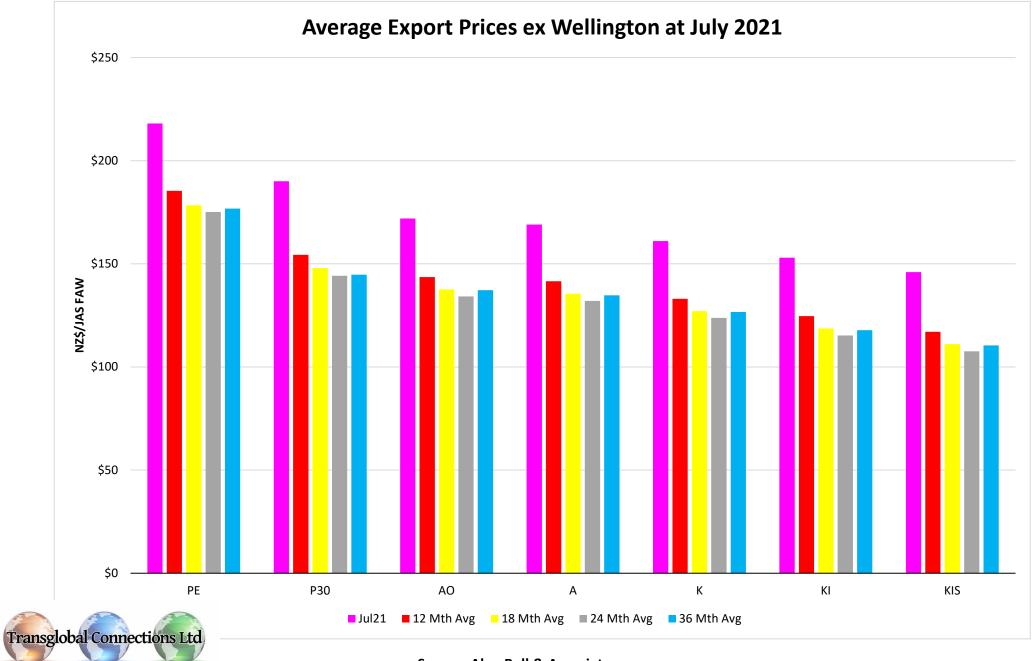


Source: Alan Bell & Associates





Source: NZ Forest Owners Association Facts & Figures 2019/20



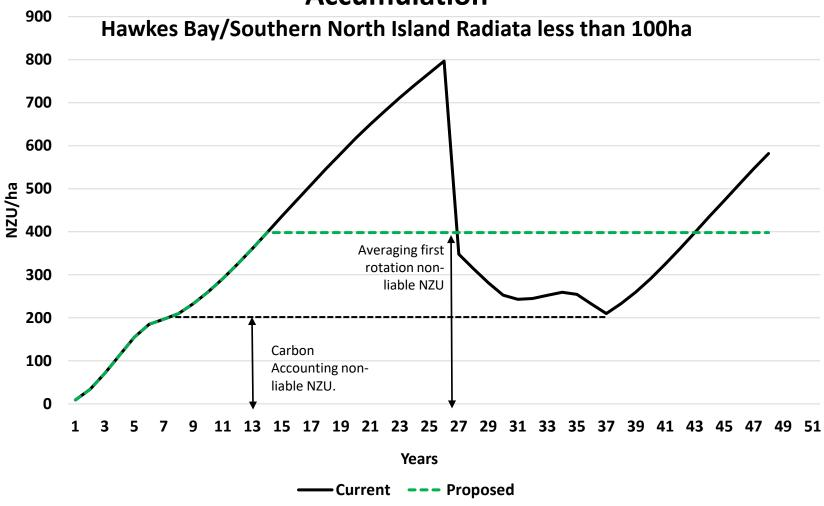
Source: Alan Bell & Associates

Emissions Trading Scheme (ETS)

- First rotation only on bare land at 1990
- Three main variants:
 - Carbon Accounting (Sawtooth) not available from 2023
 - Averaging
 - Permanent Post89 (50 years)
- Minimum 1ha in area
- Width wider than 30m for minimum area
- 30% canopy area at maturity (max 15m between edge of canopy)
- Species must meet ETS specification



Carbon Accounting vs Averaging Radiata NZU Accumulation

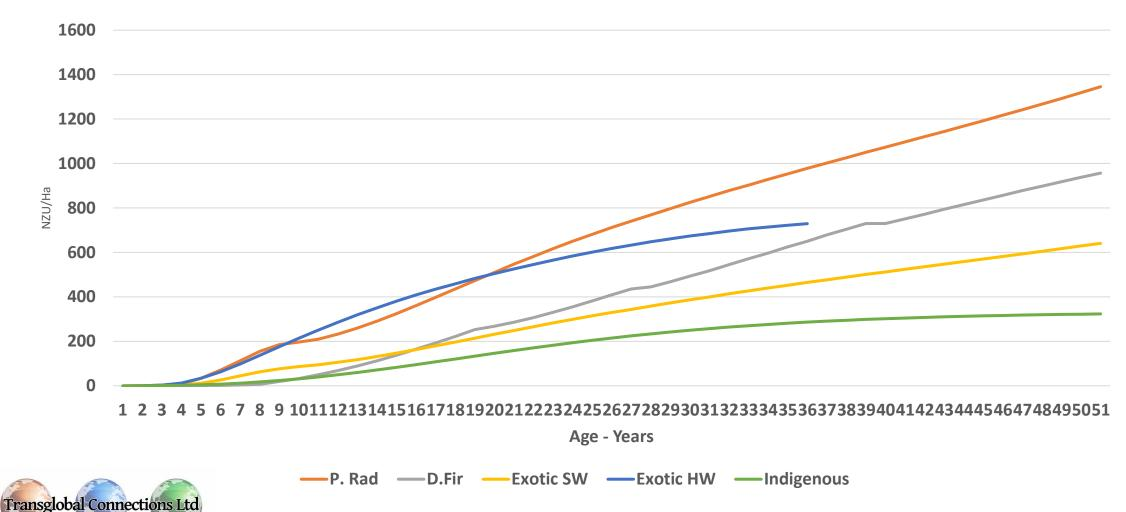




NOTE: Averaging levels of NZU accumulation have not been confirmed

Source: MPI Publications

Carbon Stock Growth by Species – Post89 Hawkes Bay/Southern North Island <100ha



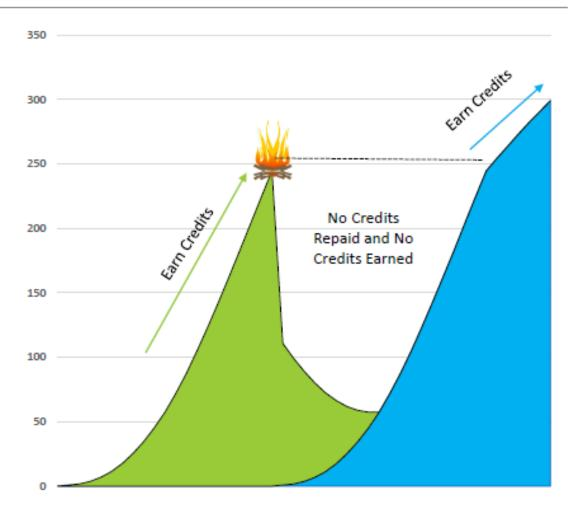
Temporary Adverse Events - 01 January 2023

Current Rules: NZU liability for decrease in CO2 stocks, e.g. fire.

- Liability capped at number of units issued.
- Carbon insurance available but expensive.

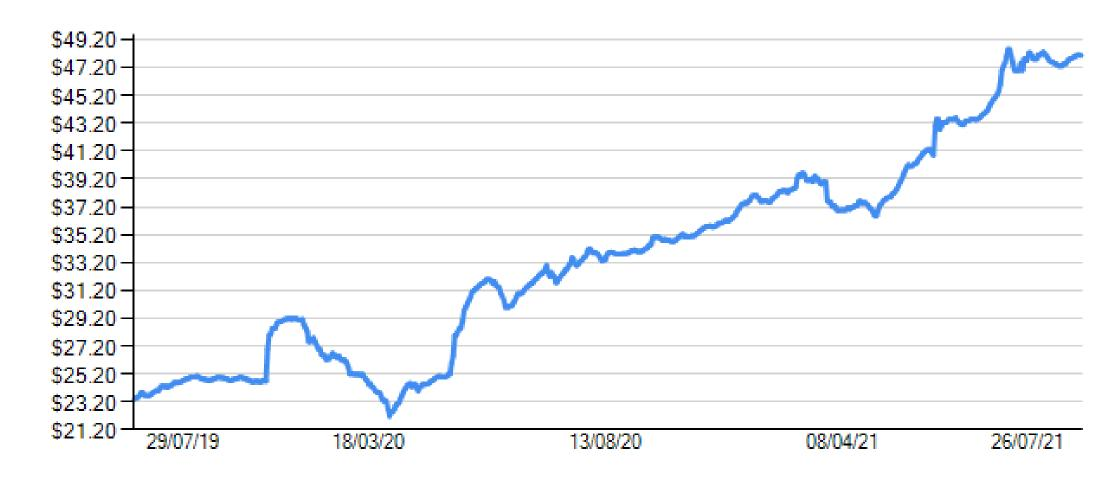
New Rules: No carbon liability if adverse event but:

- Forest must be re-established.
- No credits earned until the forest recovers to pre-adverse event carbon stocks.
- · Carbon loss insurance not as important.
- May want future carbon insurance.
- Will Apply to both Carbon Stock Change and Averaging.





NZU Price Over Time





Source: www.commtrade.co.nz

Carbon Pricing Update - The Future?

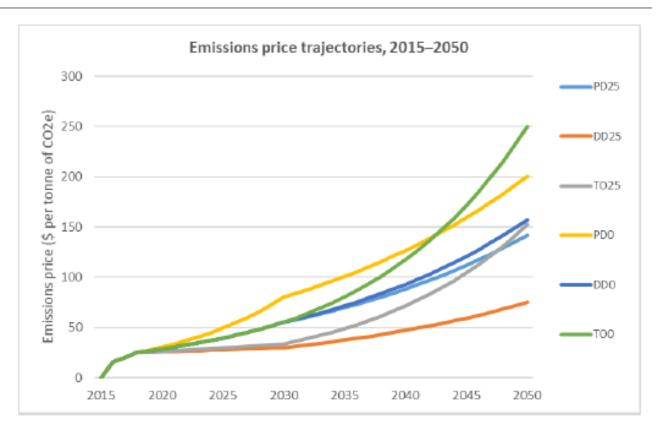
Productivity Commission models \$75 - \$250 by 2050 to meet Paris Target.

Climate Commission recommends auction CCR (currently \$50) should

- Increase to \$70 ASAP
- Reach \$140 by 2030

High prices likely there are many uncertainties:

- Auctioning?
- International Units?
- Recession
- Future Governments
- Rule change
- Technology improvements



Source: New Zealand Productivity Commission. (2018). Low-emissions economy: Final report.



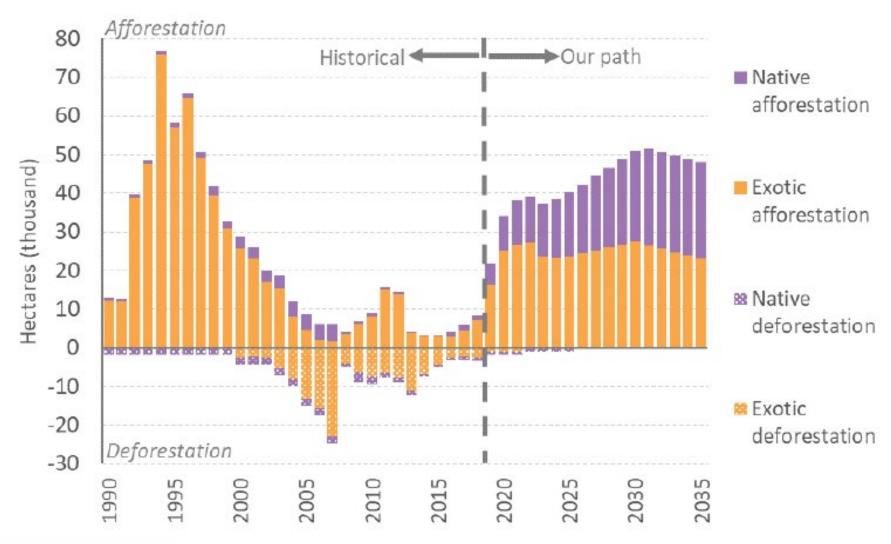
NZU Price Forecast Key

Pathway	Assumed emissions price set for 2030	Reason for 2030 emissions price	Model-generated emissions price in 2050
PD-25	\$55	Reflects strong early policy action given expectation of slow technological change	\$142
DD-25	\$30	Lower price relying on fast technological change	\$75
SD-25	\$30	Same as DD-25	\$152
PD=0	\$80	Higher price needed sooner to achieve more ambitious 2050 target	\$200
DD-0	\$55	Higher price needed sooner to achieve more ambitious 2050 target, but not as high as PD-0 because of anticipated help from technology	\$157
SD-0	\$ 55	Same as DD=0	\$250

Source: Concept Consulting et al. (2018a).



CCC Afforestation & Deforestation by Year





Source: Climate Change Commission Draft Advice for Consultation, Figure 3.18, Page 68

Average Carbon Returns per Hectare @ NZU \$48

All carbon based on MPI lookup tables for Hawkes Bay/Southern North Island
Forests less than 100ha

Species	Registration	Years	NZU Total/ha	Av NZU/ha/Yr	Av \$/ha/Yr
Radiata Pine	Averaging	16	398	24.9	\$1,195
Radiata Pine	Carbon Accounting*	50	1,345	26.9	\$1,291
Douglas Fir	Carbon Accounting*	50	957	19.1	\$916
Oth Exotic Softwoods	Carbon Accounting*	50	641	12.8	\$614
Oth Exotic Hardwoods	Carbon Accounting*	35	729	20.8	\$998
Indigenous	Carbon Accounting*	50	323	6.5	\$312

- *Look up tables only go to 50 years for species groups other than Hardwoods which is 35 years.
- MPI is reviewing the Lookup Tables, particularly Exotic Hardwoods. <u>Numbers may</u>
 <u>change</u>
- Carbon Accounting Registration numbers assumes NO HARVESTING



Common ETS Mistakes

- Forest owner always has 25-30% free/non-liable carbon
- No one will catch me if I de-forest some areas as nowhere near a road
- I made an honest mistake so MPI won't fine me
- My Post-89 forest wasn't registered for the first rotation so I will claim the carbon in the second rotation
- At some stage I will plant another area to offset the area I cut down and converted to pasture



Combining Forestry with Farming

- Identify marginal land, determine suitable forest
- Area: small areas = comparatively large fencing cost
- How will harvesting areas affect farming operations?
- Engage advice on harvestability hauler, groundbased
- Managing cashflow of forest management
- Identify possible carbon benefits



Estimated Radiata Block Costs/Returns - Simple

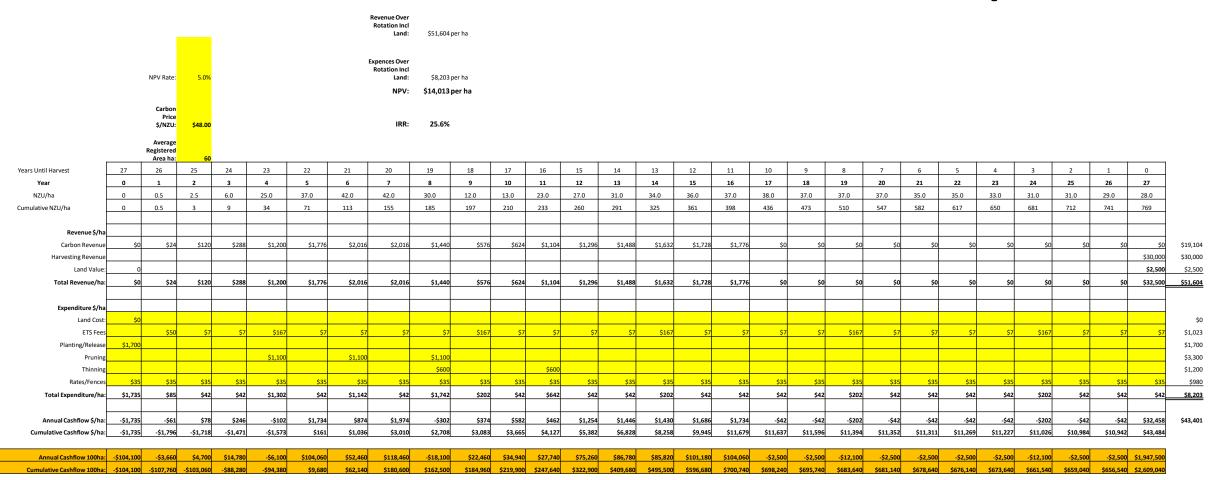
		\$/ha	Year
Costs	Planting	\$1,700	0
	Pruning	\$3,300	4, 6, 8
	Thinning	\$1,200	8, 10
	Rates/Manage	\$945	0-27
	Total Costs:	\$6,200	
Revenues	Carbon	\$19,104	0-16
	Harvest Net	\$30,000	27
	Total Revenue:	\$49,104	

Net Revenue: \$42,904/ha Annual Net revenue: \$1,600/ha

- Costs assume clear land, standard forest management
- Assumed land is ETS compliant
- With ETS is cumulative cashflow neutral at age 5
- Harvest net is an average return for Whanganui/Taranaki region
- Assumed 27 year rotation
- Carbon on first rotation ONLY
- Excludes cost of capital, land
- Carbon at \$48/NZU



Estimated Radiata Block Costs/Returns - Complex



Whilst Transglobal Connections Ltd (TGC) has endeavored to use realistic inputs there is no guarantee or promise that the actual yields, costs and revenues will be the same as those shown in this financial estimate. The results of this financial estimate are based on prevailing information at the time of this report and no responsibility is taken for future changes that may or may not change the value over time.



Market Opportunities

- Minor species require detailed planning of marketing
- Strong domestic market for pruned logs, fluctuating export market for unpruned logs
- Current government has significant focus on domestic processing – majority foreign owned forests makes this difficult
- Exciting clearwood market (cut from pruned logs) in Europe
- Volatile and unknown future for log exports to China



References

Harvesting Native Forest: www.mpi.govt.nz/forestry/native-indigenous-forests/harvesting-milling-native-indigenous-forests/harvesting-milling-native-indigenous-timber/

Minor Species – Redwood Company: <u>www.nzredwood.co.nz</u>

Farm Forestry New Zealand: www.nzffa.org.nz

Glossary of sawmilling Terms: <a href="https://www.nzffa.org.nz/special-interest-groups/eucalypt-action-group/eucalyptus-action-group-grou

group-reports/eucalyptus-report-2010/glossary-of-terms/

Planting Manuka for Honey: www.nzffa.org.nz/farm-forestry-model/resource-centre/tree-grower-articles/may-

2014/growing-manuka-for-farm-foresters-and-other-small-scale-foresters/

NZ Forest Owners Association: www.nzfoa.org.nz

Technical Description ETS: https://environment.govt.nz/what-government-is-doing/key-initiatives/ets/about-nz-ets/

Practical Description ETS: www.mpi.govt.nz/forestry/forestry-in-the-emissions-trading-scheme/

